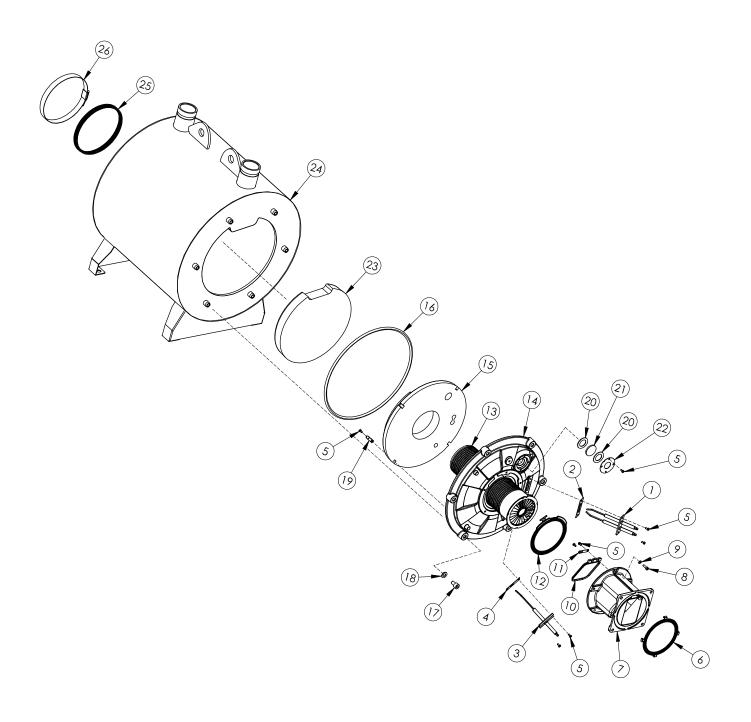


PFC-625 & PFC-750

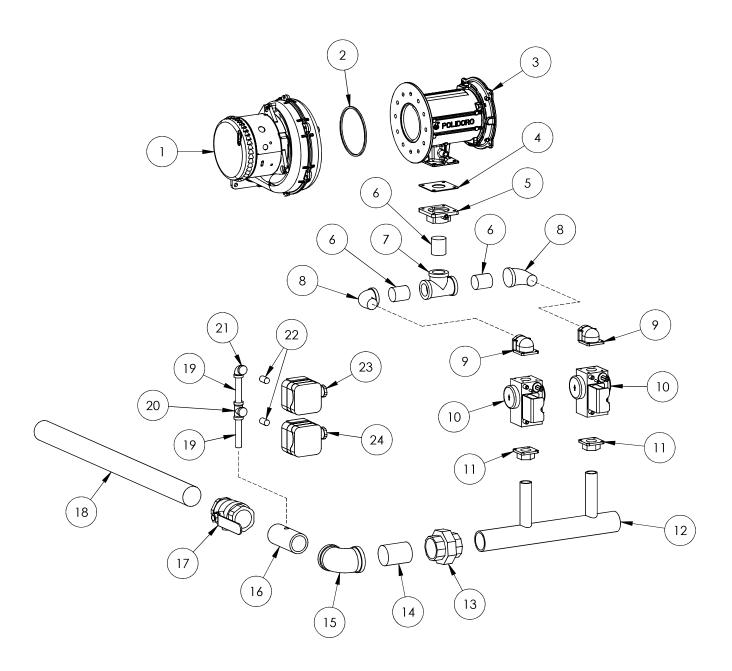




|    | Description                                | Quantity<br>Required | Stock<br>Code |
|----|--|----------------------|---------------|
| 1  | Igniter Electrode                          | 1                    | 54883         |
| 2  | Gasket, Igniter Electrode                  | 1                    | 54882         |
| 3  | Flame Sensor                               | 1                    | 54891         |
| 4  | Gasket, Flame Sensor                       | 1                    | 54890         |
| 5  | Screw, M4 x 8 (Local Hdwr Supply)          | 14                   | -             |
| 6  | Gasket, Intake Manifold                    | 1                    | 54889         |
| 7  | Intake Manifold, GM10-20-141               | 1                    | 5940          |
| 8  | Screw, M5 x 16 (Local Hdwr Supply)         | 5                    | _             |
| 9  | Washer, M5 (Local Hdwr Supply)             | 5                    | _             |
| 10 | Flap                                       | 1                    | 54886         |
| 11 | Flap Retaining Bracket                     | 1                    | 54885         |
| 12 | Gasket, Intake Manifold to Burner          | 1                    | 54884         |
| 40 | Burner, Bluejet - PFC-625                  | 1                    | 54870         |
| 13 | Burner, Bluejet - PFC-750                  | 1                    | 54871         |
| 14 | Combustion Chamber Cover Plate             | 1                    | 54869         |
| 15 | Insulation, Combustion Chamber Cover Plate | 1                    | 54877         |
| 16 | Gasket, Siliconized Fiberglas Braid        | 1                    | 54876         |
| 17 | Screw, M10 x 20 (Local Hdwr Supply)        | 6                    | _             |
| 18 | Washer, M10 (Local Hdwr Supply)            | 6                    | _             |
| 19 | Burner Door Insulation Clip                | 4                    | 54879         |
| 20 | Gasket, Sight Glass                        | 2                    | 54880         |
| 21 | Sight Glass Lens                           | 1                    | 54881         |
| 22 | Sight Glass Plate, GM10-15-3169            | 1                    | 5941          |
| 23 | Insulation, Target Wall                    | 1                    | 54875         |
| 24 | Heat Exchanger, PFC-625                    | 1                    | 98109         |
| 24 | Heat Exchanger, PFC-750                    | 1                    | 98110         |
| 25 | Gasket, Exhaust Outlet                     | 1                    | 54872         |
| 26 | Exhaust Outlet Band Clamp, GM10-35-572     | 1                    | 5942          |



PFC-625 & PFC-750

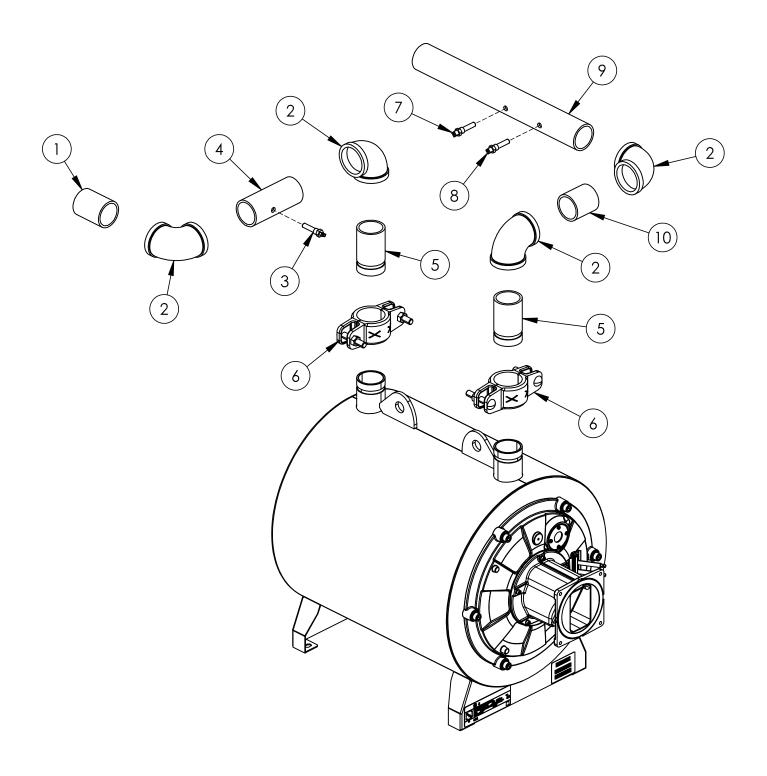




|     | Description   | Quantity<br>Required | Stock<br>Code |
|-----|---|----------------------|---------------|
| N/S | Screw (Blower to Heat Exchanger), M8 x 55mm Hex Zinc (Local Hdwr Supply)    | 4                    | _             |
| N/S | Nut Flange (Blower to Heat Exchanger), M8-1.25 Zinc (Local Hdwr Supply)     | 4                    | _             |
| 1   | Blower, Ametek Naut 8.9   | 1                    | 54635         |
| N/S | Screw (Blower to Venturi), M8-1.25 x 20mm Hex (Local Hdwr Supply)           | 6                    | _             |
| 2   | Gasket (Blower to Venturi)  | 14"                  | 5939          |
|     | Venturi, HM500, Injectors 9.0/10.0  | 1                    | 5966          |
|     | Venturi, HM500, Injectors 8.0/8.6   | 1                    | 5967          |
| 3   | Venturi, HM500, Injectors 10.0/11.0   | 1                    | 5968          |
|     | Venturi, HM500, Injectors 9.0/9.2   | 1                    | 5969          |
| N/S | Screw (Venturi to Airbox), 1/4"-20 x 3/4" Hex Washer HD (Local Hdwr Supply) | 4                    | _             |
| 4   | Gasket (Venturi to Gas Manifold)  | 1                    | PFC4003       |
| N/S | Set Screw (Venturi to Upper Manifold), M5 x 20mm (Local Hdwr Supply)        | 4                    | _             |
|     | Nut Flange (Venturi to Upper Manifold), M5 (Local Hdwr Supply)              | 8                    | _             |
| N/S | Straight Flange, 1"   | 1                    | 5926          |
| 6   | Nipple, 1 x 1-1/2" (Close) SCH40 Black (Local Hdwr Supply)                  | 3                    | _             |
| 7   | Tee, 1" (Local Hdwr Supply)   | 1                    | _             |
| 8   | Street Elbow, 1 x 3/4" Black (Local Hdwr Supply)                            | 2                    | 7064          |
| 9   | 90° Flange Kit, 3/4" NPT  | 2                    | 5543          |
| N/S | Screw (Gas Valve to Flange), M5 x 30 Hex Skt HD (Local Hdwr Supply)         | 4                    | _             |
| N/S | Screw (Gas Valve to Flange), M5 x 12 Hex Skt HD (Local Hdwr Supply)         | 4                    | _             |
| N/S | O-Ring (90° Flange)   | 2                    | _             |
| 10  | Gas Valve, GB-WND-057   | 2                    | 54429         |
| 11  | Straight Flange Kit, 3/4" NPT   | 2                    | 5855          |
| N/S | Screw (Gas Valve to Flange), M5 x 12 Hex Skt HD (Local Hdwr Supply)         | 8                    | _             |
|     | O-Ring (Straight Flange)  | 2                    | _             |
| N/S | Gas Manifold Header (or Iron Fitting Assembly)                              | 1                    | PFC4001       |
| 13  | Union Ground Joint, 1-1/2" (Local Hdwr Supply)                              | 1                    | _             |
| 14  | Nipple, 1-1/2 x 2-1/2 (Short) SCH40 (Local Hdwr Supply)                     | 1                    | _             |
| 15  | Elbow, 1-1/2" (Local Hdwr Supply)   | 1                    | _             |
| 16  | Nipple, Pressure Switch, 1/4" tap   | 1                    | PFC4000       |
| 17  | Manual Gas Valve, 50-GB7-A1   | 1                    | 51705         |
|     | Nipple, 1-1/2 x 30 STD Black (PFC-625) (Local Hdwr Supply)                  | 1                    | _             |
| 18  | Nipple, 1-1/2 x 27 STD Black (PFC-750) (Local Hdwr Supply)                  | 1                    | _             |
| 19  | Nipple, 1/4 x 3 SCH40 Black (Local Hdwr Supply)                             | 2                    | _             |
| 20  | Tee, 1/4" (Local Hdwr Supply)   | 1                    | _             |
| 21  | Elbow, 1/4" (Local Hdwr Supply)   | 1                    | _             |
| 22  | Nipple, 1/4 x Close SCH40 Black (Local Hdwr Supply)                         | 2                    | _             |
| 23  | High Gas Pressure Switch, GMH-A4-4-4  | 1                    | 50844         |
| 24  | Low Gas Pressure Switch, GML-A4-4-4   | 1                    | 50845         |



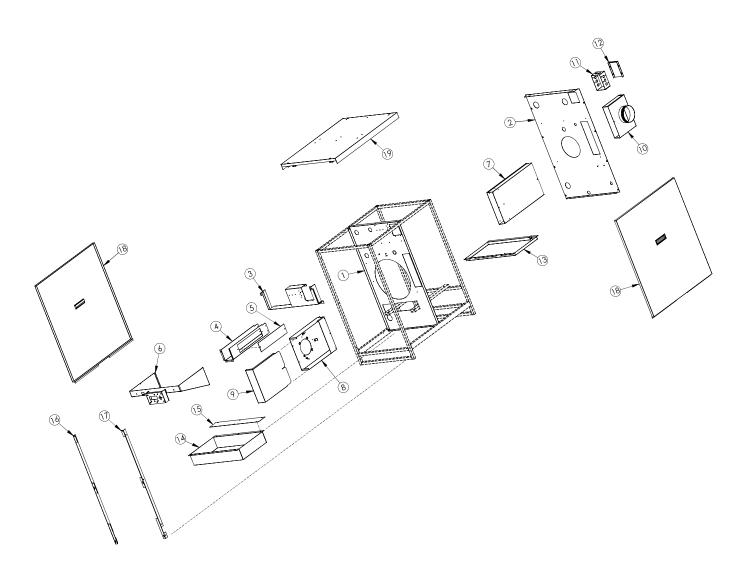
PFC-625 & PFC-750





|    | Description                                | Quantity<br>Required | Stock<br>Code |
|----|--|----------------------|---------------|
| 1  | Nipple, 2 x 3" SCH40 BLK                   | 1                    | 99263         |
| 2  | Elbow, 2" BLK                              | 4                    | 443           |
| 3  | Return Sensor, TSD00BS                     | 1                    | 54418         |
| 4  | Nipple, 2 x 5.5" NPT with 1/4" NPT Hot Tap | 1                    | PFC1001       |
| 5  | Adapter, NPT x GRV                         | 2                    | PFC1000       |
| 6  | Coupling, Slidelok 2" Rigid                | 2                    | 5921          |
| 7  | LWCO Probe, 35mm                           | 1                    | 54834         |
| 8  | Dual Supply Sensor, TSD01AS                | 1                    | 54634         |
| 9  | Nipple, 2 x 19" NPT with (2) 1/4" NPT Tap  | 1                    | PFC1002       |
| 10 | Nipple, 2 x 2-1/2"                         | 1                    | 99262         |



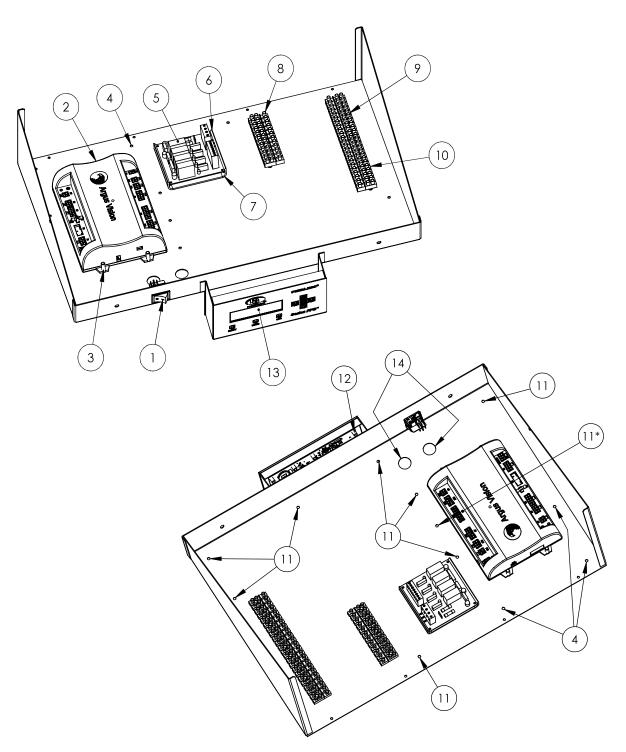




|    | Description                                | Quantity<br>Required | Stock<br>Code |
|----|--|----------------------|---------------|
| 1  | Inner Panel                                | 1                    | PFC2001       |
| 2  | Rear Panel                                 | 1                    | PFC2002       |
| 2  | Electrical Tray Mounting Bracket - PFC-625 | 1                    | PFC2006       |
| 3  | Electrical Tray Mounting Bracket - PFC-750 | 1                    | N/A           |
| 4  | Electrical Chase                           | 1                    | PFC2010       |
| 5  | Electrical Chase Cover                     | 1                    | PFC2011       |
| 6  | Electrical Tray                            | 1                    | PFC2005       |
| 7  | Air Box - Heat Exchanger Cabinet           | 1                    | PFC5001       |
| 8  | Air Box - Venturi Cabinet                  | 1                    | PFC5000       |
| 9  | Air Box - Venturi Cabinet Cover            | 1                    | PFC5002       |
| 10 | Air Inlet Box                              | 1                    | PFC5003       |
| 11 | Rear Electrical Box                        | 1                    | PFC2012       |
| 12 | Rear Electrical Box Cover                  | 1                    | PFC2013       |
| 13 | Condensate Pan                             | 1                    | PFC2009       |
| 14 | Blower Cabinet Pan                         | 1                    | PFC2007       |
| 45 | Blower Cabinet Pan Support - PFC-625       | 1                    | PFC2008       |
| 15 | Blower Cabinet Pan Support - PFC-750       | 1                    | N/A           |
| 16 | Front Panel Mounting Bracket - Left Hand   | 1                    | PFC2003       |
| 17 | Front Panel Mounting Bracket - Right Hand  | 1                    | PFC2004       |
| 18 | Side Panel                                 | 2                    | PFC6004       |
| 19 | Top Panel                                  | 1                    | PFC6005       |



All repair parts orders - no minimum charges. Please order with code number. All prices quoted are in U.S. dollars. All prices subject to change without notice. All prices F.O.B. Bally, PA

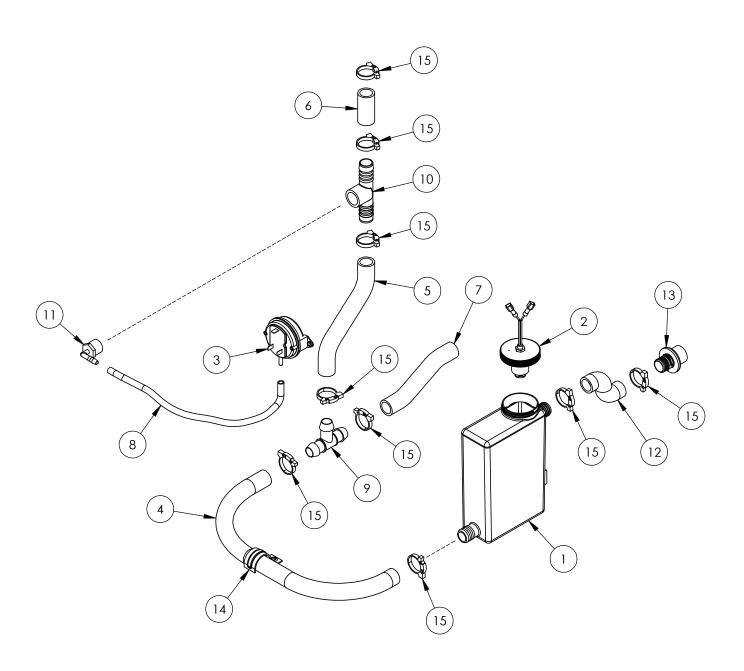


\* THIS WIRE LATCH GATE GOES IN FROM THE BOTTOM SIDE; THE REMAINING LATCHES GO IN FROM THE TOPSIDE.



|    | Description                                 | Quantity<br>Required | Stock<br>Code |
|----|---|----------------------|---------------|
| 1  | Switch, DPST (20A, 125V)                    | 1                    | 5918          |
| 2  | Control Module, PFC-625/750                 | 1                    | 54867         |
| 3  | Nut, Hex (#8-32) (Local Hdwr Supply)        | 4                    | -             |
| 4  | Wire Holder, Top Entry                      | 3                    | 5917          |
| 5  | Pump Relay Module, 10A                      | 1                    | 54556         |
| 6  | Track, Pump Relay Module                    | 1                    | 54551         |
| 7  | Screw, #6-32 X 1/2 PHIL (Local Hdwr Supply) | 2                    | _             |
| 8  | Terminal Block, 6 Pole                      | 6                    | 5547          |
| 9  | Spacer, Nylon (.25"OD X .141"ID X .281"L)   | 9                    | 5448          |
| 10 | Nut, Hex (#6-32) (Local Hdwr Supply)        | 9                    | _             |
| 11 | Wire Holder, Latching Side Entry            | 9                    | 5916          |
| 12 | Spacer, Nylon (.217"OD X .147"ID X .230"L)  | 7                    | 5931          |
| 13 | User Interface Display, PFC-625/750         | 1                    | 54868         |
| 14 | Bushing, Snap (7/8")                        | 2                    | 5438          |







|    | Description   | Quantity<br>Required | Stock<br>Code |
|----|---|----------------------|---------------|
| 1  | Condensate Collector Container                            | 1                    | 54120         |
| 2  | Condensate Blocked Drain Switch w/ Cap                    | 1                    | 54137         |
| 3  | Blocked Vent Pressure Switch, 3.5" W.C.                   | 1                    | 54208         |
| 4  | Tubing, 1" OD x 3/4" ID (Local Hdwr Supply)               | 22"                  | -             |
| 5  | Tubing, 1" OD x 3/4" ID (Local Hdwr Supply)               | 3"                   | -             |
| 6  | Tubing, 1" OD x 3/4" ID (Local Hdwr Supply)               | 3"                   | -             |
| 7  | Tubing, 7/8" OD x 5/8" ID (Local Hdwr Supply)             | 26"                  | -             |
| 8  | Tubing, 5/16" OD x 3/16" ID (Local Hdwr Supply)           | 18"                  | -             |
| 9  | Hose Barb Tee, 3/4" x 3/4" x 3/4" (Local Hdwr Supply)     | 1                    | -             |
| 10 | Hose Barb Tee, 3/4" x 3/4" x 1/2" NPT (Local Hdwr Supply) | 1                    | -             |
| 11 | 90 degree Hose Barb, 1/4" x 1/2" NPT (Local Hdwr Supply)  | 1                    | -             |
| 12 | Condensate Drain Tube                                     | 1                    | 5420          |
| 13 | Bulk Head Fitting   | 1                    | 54140         |
| 14 | Clamp, Stainless Steel, 8897T23                           | 1                    | 5938          |
| 15 | Hose Clamp  | 9                    | 54276         |